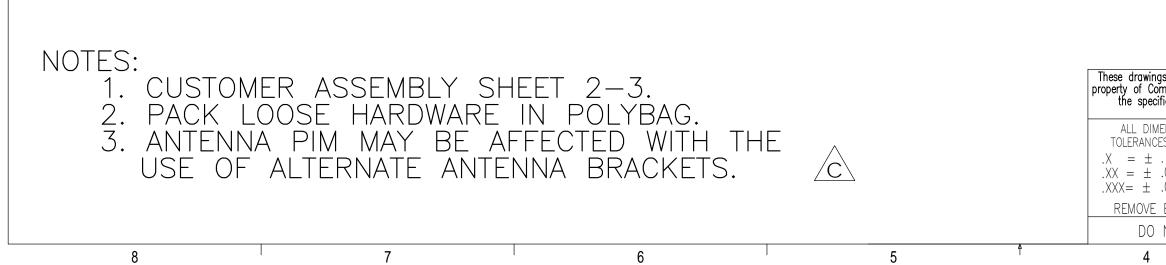
| 8 | | 7 | 6 | | 5 | ¥ | 4 |
|-----|-----------------|-------------------|---|----|----------|----------|---|
| ITE | л PART NO. | DE | DESCRIPTION | | WEIGHT | NOTE NO. | |
| 1 | BX27 | Box Kra | Box Kraft 12" x 12" x 6" | | - | | |
| 2 | MTC316903 | Antenna Flag Pole | Antenna Flag Pole Mount Bracket for SBNHH | | 2.12 LBS | | |
| 3 | MT-371 | 3/8" X 6" S | 3/8" X 6" SS THREADED ROD | | 0.19 LBS | | |
| 4 | SWL-03 | 3/8" SS | LOCK WASHER | 14 | 0.01 LBS | 2 | |
| 5 | SN-03 | 3/8' | ' SS HEX NUT | 14 | 0.02 LBS | 2 | |
| 6 | DOCUMENT RECORE | D INSERT DRAWING | MTC3169SBNHH INTO BOX | 1 | | | |



D

С

В

А

2

REVISIONS DESCRIPTION

INITIAL RELEASE

ADD SHEET 3

UPDATED NOTES

1

DATE

11/10/14

01/07/15

06/01/17

С

В

ΒY

MSM

MSM

DRR

3

ECN

8000005749

8000006432

8000023635

REV.

А

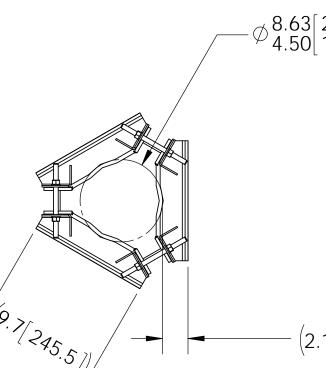
В

С

1

| ngs and specifications are the proprietary commScope Inc. and may be used only for cific purpose authorized in writing by | drawn by: MSM | 1 of 3 | PART NUMBER: MTC3169SBNHH | A |
|---|-------------------|--------------------------------|--|---|
| <u>CommScope Inc.</u> MENSIONS ARE IN INCHES U.O.S. | CHECKED BY: TP | scale: NTS | FLAG POLE MOUNT KIT FOR SBNHH ANTENNAS | |
| CES UNLESS OTHERWISE SPECIFIED: .12 ANGLES ±2° .06 FRACTIONS ±1/32 | DATE: 11/10/14 | MATERIAL: A36 | ASSEMBLY DRAWING | |
| .03 E BURRS AND BREAK EDGES .005 | REVISION: | FINISH: GALV A123 WEIGHT | COMMSCOPE [®] | |
|) NOT SCALE THIS PRINT | Ŭ | 14.47 LBS | Hickory, NC 28602 U.S.A. | |
| | 3 | | 2 1 | |

| 8 | | | 7 | 6 | 3 <u>5</u> | | 5 | | |
|---|------|-----------|----|--------------------------|------------------|------|----------|----------|--|
| | ITEM | PART NO. | | DESCRIPTION | | QTY. | WEIGHT | NOTE NO. | |
| | 1 | MTC316903 | Ar | ntenna Flag Pole Mount B | racket for SBNHH | 6 | 2.12 LBS | | |
| | 2 | MT-371 | | 3/8" X 6" SS THREAD | ED ROD | 6 | 0.19 LBS | | |
| | 3 | SWL-03 | | 3/8" SS LOCK WA | SHER | 12 | 0.01 LBS | | |
| | 4 | SN-03 | | 3/8" SS HEX N | UT | 12 | 0.02 LBS | | |

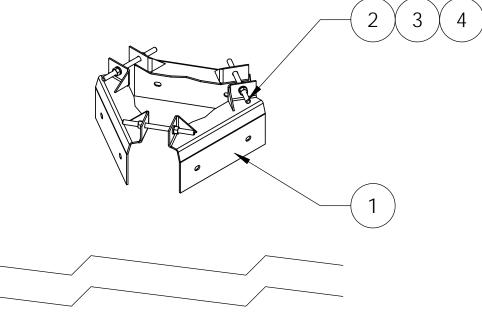


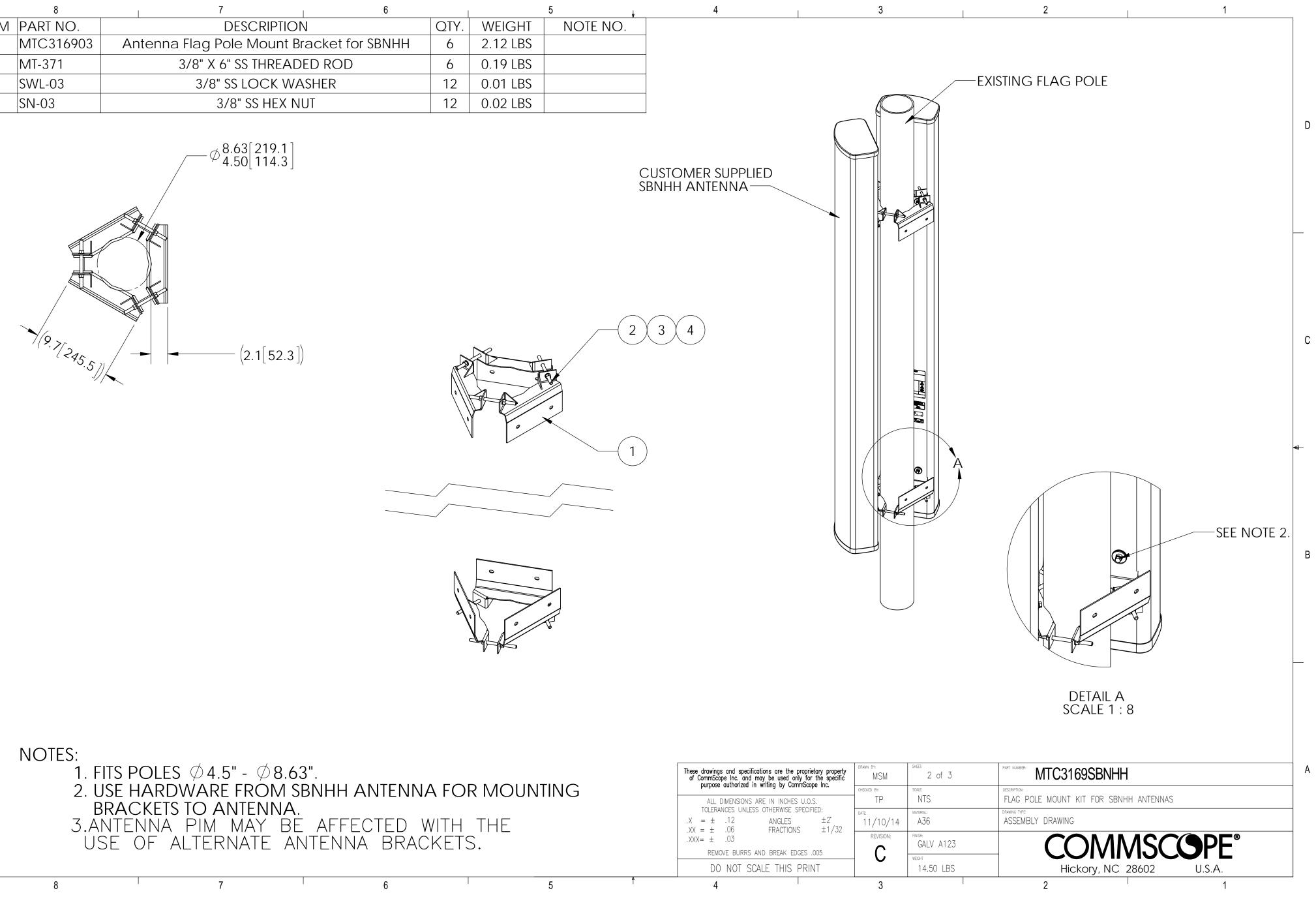
D

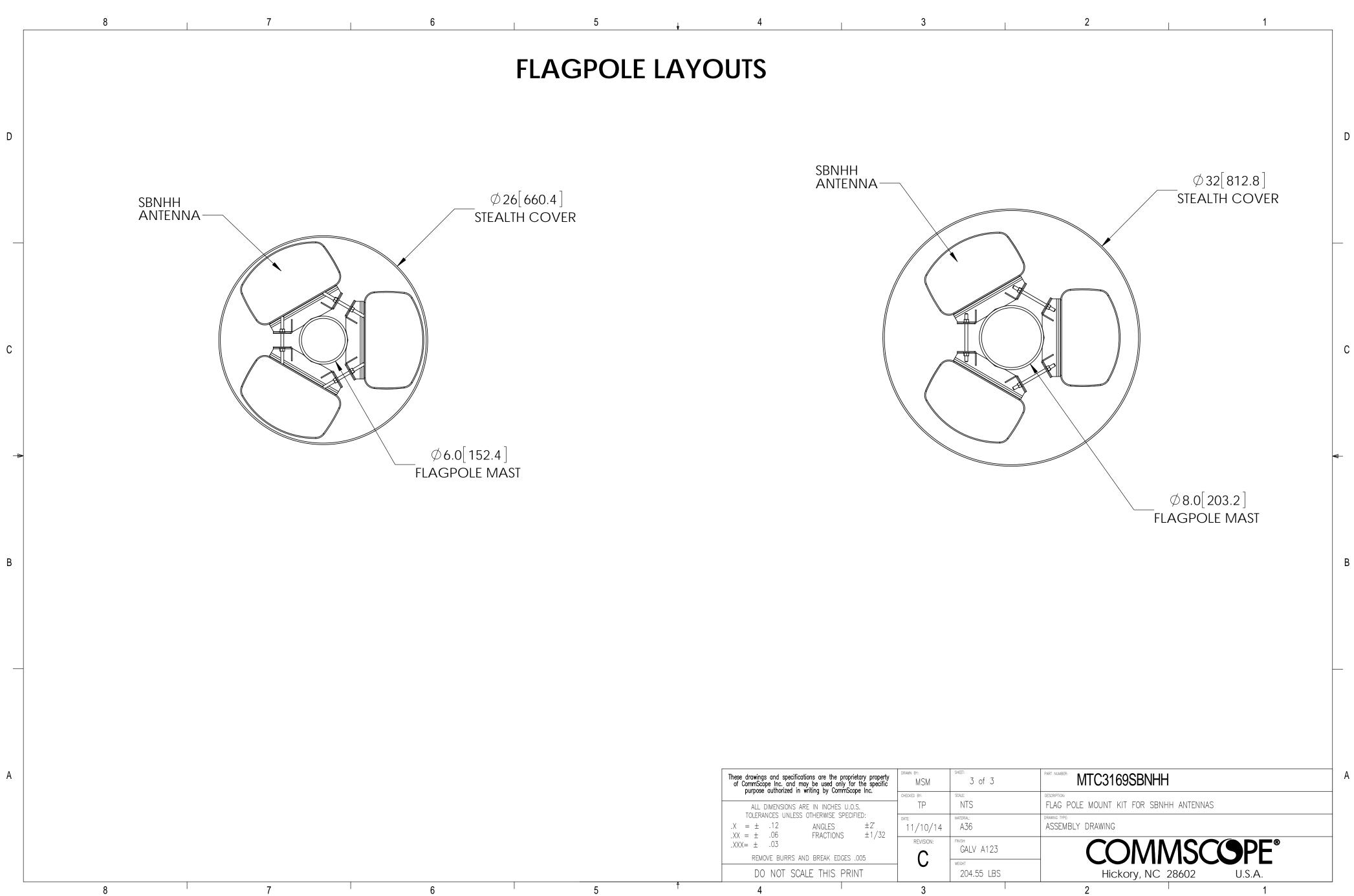
С

В

А







| s and specifications are the proprietary property ope Inc. and may be used only for the specific authorized in writing by CommScope Inc. | drawn by: MSM | sheet: 3 of 3 | PART NUMBER: MTC3169SBNHH | | | |
|--|-------------------|------------------|--|--|--|--|
| DIMENSIONS ARE IN INCHES U.O.S. | checked by: TP | scale: NTS | FLAG POLE MOUNT KIT FOR SBNHH ANTENNAS | | | |
| NCES UNLESS OTHERWISE SPECIFIED: .12 ANGLES ±2" .06 FRACTIONS ±1/32 | DATE: 11/10/14 | MATERIAL: A36 | drawing type: ASSEMBLY DRAWING | | | |
| .03 DVE BURRS AND BREAK EDGES .005 | REVISION: | GALV A123 | COMMSCOPE [®] | | | |
| NOT SCALE THIS PRINT | | 204.55 LBS | Hickory, NC 28602 U.S.A. | | | |
| | 3 | | | | | |