

6-port sector antenna, 2x 790–960 and 4x 1710–2690 MHz, 65° HPBW, RET compatible

• Utilizes AccuRET® actuator(s) on the back of the antenna

OBSOLETE

This product was discontinued on: November 30, 2023

Replaced By:

6P-2L4M-B3 RVV-65B-R3

6-port sector antenna, 2x 694-960 and 4x 1695-2690 MHz, 65° HPBW,3x RET

RVV-65B-R3VB 6-port sector antenna, 2x 694-960 and 4x 1695-2690 MHz, 65° HPBW, 3x RET

General Specifications

Antenna Type Sector

Band Multiband

Color Light Gray (RAL 7035)

Grounding Type RF connector inner conductor and body grounded to reflector and

mounting bracket

Performance Note Outdoor usage | Wind loading figures are validated by wind tunnel

measurements described in white paper WP-112534-EN

Radome Material Fiberglass, UV resistant

Radiator Material Aluminum
Reflector Material Aluminum

RF Connector Interface 7-16 DIN Female

RF Connector Location Bottom

RF Connector Quantity, high band 4

RF Connector Quantity, mid band 0

RF Connector Quantity, low band 2

RF Connector Quantity, total 6

Remote Electrical Tilt (RET) Information

Model with Factory Installed AISG 2.0 Actuator CVV65BSX-3X2



Dimensions

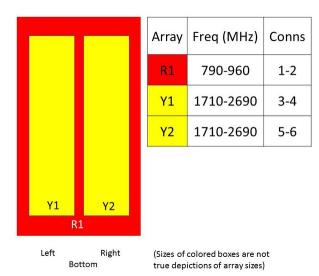
Width 301 mm | 11.85 in

Depth 181 mm | 7.126 in

Length 1974 mm | 77.717 in


Net Weight, without mounting kit 18.8 kg | 41.447 lb


Array Layout



Port Configuration







Electrical Specifications

Impedance 50 ohm

Operating Frequency Band 1710 – 2690 MHz | 790 – 960 MHz

Polarization ±45°

Electrical Specifications

Frequency Band, MHz	790-896	870-960	1710-1880	1850-1990	1920-2180	2300-2500	2500-2690
Gain, dBi	15.9	16	17.6	17.5	17.9	17.6	18.2
Beamwidth, Horizontal, degrees	62	60.8	70	68	67	58	60
Beamwidth, Vertical, degrees	10.5	9.6	5.6	5.3	5.1	4.3	4.1
Beam Tilt, degrees	0-10	0-10	2-12	2-12	2-12	2-12	2-12

Page 4 of 6



USLS (First Lobe), dB	15	15	14	14	15	14	14
Front-to-Back Ratio at 180°, dB	29	30	29	30	24	26	29
Isolation, Cross Polarization, dB	28	28	28	28	28	28	28
Isolation, Inter-band, dB	30	30	30	30	30	30	30
VSWR Return loss, dB	1.5 14.0	1.5 14.0	1.5 14.0	1.5 14.0	1.5 14.0	1.5 14.0	1.5 14.0
PIM, 3rd Order, 2 x 20 W, dBc	-150	-150	-150	-150	-150	-150	-150
Input Power per Port,	350	350	350	350	350	300	300

Mechanical Specifications

 Wind Loading @ Velocity, frontal
 306.0 N @ 150 km/h (68.8 lbf @ 150 km/h)

 Wind Loading @ Velocity, lateral
 253.0 N @ 150 km/h (56.9 lbf @ 150 km/h)

 Wind Loading @ Velocity, maximum
 589.0 N @ 150 km/h (132.4 lbf @ 150 km/h)

 Wind Loading @ Velocity, rear
 310.0 N @ 150 km/h (69.7 lbf @ 150 km/h)

Wind Speed, maximum 241 km/h (150 mph)

Packaging and Weights

 Width, packed
 411 mm | 16.181 in

 Depth, packed
 298 mm | 11.732 in

 Length, packed
 2161 mm | 85.079 in

 Weight, gross
 32 kg | 70.548 lb

Regulatory Compliance/Certifications

AgencyClassificationCECompliant with the relevant CE product directivesCHINA-ROHSBelow maximum concentration valueISO 9001:2015Designed, manufactured and/or distributed under this quality management systemREACH-SVHCCompliant as per SVHC revision on www.andrew.com/ProductComplianceROHSCompliantUK-ROHSCompliant



Included Products



BSAMNT-OFFSET

 Forward Offset Pipe Mounting Kit for 4.5 in (114.3 mm) OD round members

* Footnotes

Performance Note

Severe environmental conditions may degrade optimum performance

