C400-NRQMR-35

CNT-400 CNT® Jumper with interface types N Male Right Angle and QMA Male Right Angle, 10.67 m



Product Classification

Product Type Braided cable assembly

Product Brand CNT®
Product Series CNT-400

General Specifications

Body Style, Connector A Right angle
Body Style, Connector B Right angle
Cable Family CNT-400
Interface, Connector A N Male
Interface, Connector B QMA Male

Orientation 0°
Specification Sheet Revision Level A

Dimensions

Length 10.67 m | 35.007 ft

Nominal Size 0.400 in

VSWR/Return Loss

Frequency Band VSWR Return Loss (dB)

700–3000 MHz 1.433 14.99

Jumper Assembly Sample Label



C400-NRQMR-35



Regulatory Compliance/Certifications

Agency Classification

ISO 9001:2015 Designed, manufactured and/or distributed under this quality management system



Included Products

400BPNR-C-Type N Male Right Angle for CNT-400 braided cable400BPNR-C-CR-Type N Male Right Angle for CNT-400 braided cable400BPNR-C-G-Type N Male Right Angle for CNT-400 braided cable400PNR-C-Type N Male Right Angle for CNT-400 braided cable400PQMR-CR-QMA Male Right Angle for CNT-400 braided cable

CNT-400 - CNT-400, CNT® 50 Ohm Braided Coaxial Cable, variable, black PE jacket

CNT-400-SFR - CNT-400-SFR, C CNT® 50 Ohm Braided Coaxial Cable, black non-halogenated, fire retardant

polyolefin jacket, B2ca S1a d0 a1 Compliant

CNT-400-W - CNT-400-W, CNT® 50 Ohm Braided Coaxial Cable, variable, white PE jacket





Type N Male Right Angle for CNT-400 braided cable

Product Classification

 Product Type
 Braided cable connector

 Product Brand
 CNT® | ConQuest®

General Specifications

Body Style Right angle
Inner Contact Attachment Method Captivated
Inner Contact Plating Silver
Interface N Male
Outer Contact Attachment Method Clamp

Outer Contact Plating Trimetal

Dimensions

 Height
 35.69 mm | 1.405 in

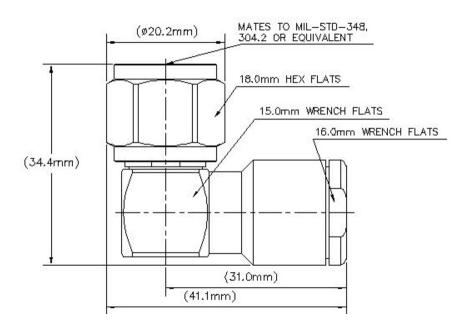
 Width
 22.33 mm | 0.879 in

 Length
 49.28 mm | 1.94 in

Nominal Size 0.405 in

Outline Drawing





Electrical Specifications

Insertion Loss, typical	0.05 dB
Cable Impedance	50 ohm
Connector Impedance	50 ohm
dc Test Voltage	2500 V
Inner Contact Resistance, maximum	1 m0hm
Insulation Resistance, minimum	5000 MOhm
Operating Frequency Band	0 - 6000 MHz
Outer Contact Resistance, maximum	0.25 m0hm
Peak Power, maximum	10 kW
RF Operating Voltage, maximum (vrms)	707 V

VSWR/Return Loss

Frequency Band	VSWR	Return Loss (dB)
0-3000 MHz	1.064	30.18
3000-6000 MHz	1.171	22.08

Mechanical Specifications

Connector Retention Tensile Force330 N | 74.187 lbfConnector Retention Torque0.56 N-m | 4.956 in lb

Page 4 of 30



Coupling Nut Proof Torque 1.7 N-m | 15.046 in lb

Coupling Nut Proof Torque Method IEC 61169-16:9.3.6

Coupling Nut Retention Force 450 N | 101.164 lbf

Coupling Nut Retention Force Method IEC 61169-16:9.3.11

Interface Durability 500 cycles

Interface Durability Method IEC 61169-16:9.5

Mechanical Shock Test Method IEC 60068-2-27

Environmental Specifications

Operating Temperature $-40 \,^{\circ}\text{C} \text{ to } +85 \,^{\circ}\text{C} \, (-40 \,^{\circ}\text{F to } +185 \,^{\circ}\text{F})$

Storage Temperature $-65 \,^{\circ}\text{C}$ to $+125 \,^{\circ}\text{C}$ (-85 $^{\circ}\text{F}$ to $+257 \,^{\circ}\text{F}$)

Attenuation, Ambient Temperature 20 °C | 68 °F

Average Power, Ambient Temperature 40 °C | 104 °F

Average Power, Inner Conductor Temperature 100 °C | 212 °F

Climatic Sequence Test Method IEC 60068-1

Corrosion Test Method IEC 60068-2-11

Damp Heat Steady State Test Method IEC 60068-2-3

Immersion Depth 1 m

Immersion Test Mating Mated

Immersion Test Method IEC 60529:2001, IP68

Thermal Shock Test Method IEC 60068-2-14

Vibration Test Method IEC 60068-2-6

Packaging and Weights

Weight, net 135 g | 0.298 lb

Regulatory Compliance/Certifications

Agency	Classification
CHINA-ROHS	Below maximum concentration value
ISO 9001:2015	Designed, manufactured and/or distributed under this quality management system
REACH-SVHC	Compliant as per SVHC revision on www.commscope.com/ProductCompliance
ROHS	Compliant





* Footnotes

Insertion Loss, typical 0.05v⁻freq (GHz) (not applicable for elliptical waveguide)

Immersion Depth Immersion at specified depth for 24 hours





Type N Male Right Angle for CNT-400 braided cable

Product Classification

 Product Type
 Braided cable connector

 Product Brand
 CNT® | ConQuest®

General Specifications

Body Style Right angle
Inner Contact Attachment Method Captivated
Inner Contact Plating Silver
Interface N Male
Outer Contact Attachment Method Crimp

Outer Contact Plating Trimetal

Dimensions

 Height
 41.63 mm | 1.639 in

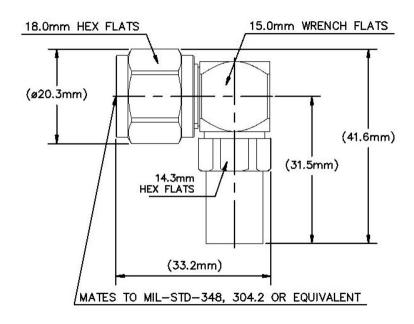
 Width
 20.25 mm | 0.797 in

 Length
 33.19 mm | 1.307 in

Nominal Size 0.405 in



Outline Drawing



Electrical Specifications

Insertion Loss, typical 0.05 dB **Cable Impedance** 50 ohm **Connector Impedance** 50 ohm dc Test Voltage 2500 V **Inner Contact Resistance, maximum** 1 m0hm Insulation Resistance, minimum 5000 MOhm 0 - 6000 MHz **Operating Frequency Band** 0.25 m0hm **Outer Contact Resistance, maximum** 10 kW Peak Power, maximum 707 V RF Operating Voltage, maximum (vrms)

VSWR/Return Loss

Frequency Band VSWR Return Loss (dB)

0–3000 MHz 1.064 30.18

COMMSC PE®

3000–6000 MHz 1.171 22.08

Mechanical Specifications

Connector Retention Tensile Force 330 N | 74.187 lbf

Connector Retention Torque 0.56 N-m | 4.956 in lb

Coupling Nut Proof Torque 1.7 N-m | 15.046 in lb

Coupling Nut Proof Torque Method IEC 61169-16:9.3.6

Coupling Nut Retention Force 450 N | 101.164 lbf

Coupling Nut Retention Force Method IEC 61169-16:9.3.11

Interface Durability 500 cycles

Interface Durability Method IEC 61169-16:9.5

Mechanical Shock Test Method IEC 60068-2-27

Environmental Specifications

Operating Temperature $-40 \,^{\circ}\text{C} \text{ to } +85 \,^{\circ}\text{C} \, (-40 \,^{\circ}\text{F to } +185 \,^{\circ}\text{F})$

Storage Temperature $-65 \,^{\circ}\text{C}$ to $+125 \,^{\circ}\text{C}$ (-85 $^{\circ}\text{F}$ to $+257 \,^{\circ}\text{F}$)

Attenuation, Ambient Temperature $20~^{\circ}\text{C} \mid 68~^{\circ}\text{F}$

Average Power, Ambient Temperature 40 °C | 104 °F

Average Power, Inner Conductor Temperature 100 °C | 212 °F

Climatic Sequence Test Method IEC 60068-1

Corrosion Test Method IEC 60068-2-11

Damp Heat Steady State Test Method IEC 60068-2-3

Thermal Shock Test Method IEC 60068-2-14

Vibration Test Method IEC 60068-2-6

Packaging and Weights

Weight, net 53.42 g | 0.118 lb

Regulatory Compliance/Certifications

Agency	Classification
CHINA-ROHS	Below maximum concentration value
ISO 9001:2015	Designed, manufactured and/or distributed under this quality management system
REACH-SVHC	Compliant as per SVHC revision on www.commscope.com/ProductCompliance
ROHS	Compliant





* Footnotes

Insertion Loss, typical 0.05v⁻freq (GHz) (not applicable for elliptical waveguide)



400BPNR-C-G

Type N Male Right Angle for CNT-400 braided cable

Product Classification

 Product Type
 Braided cable connector

 Product Brand
 CNT® | ConQuest®

General Specifications

Body Style Right angle
Inner Contact Attachment Method Captivated

Inner Contact PlatingGoldInterfaceN MaleOuter Contact Attachment MethodClampOuter Contact PlatingTrimetal

Dimensions

 Height
 35.69 mm | 1.405 in

 Width
 22.33 mm | 0.879 in

 Length
 49.28 mm | 1.94 in

Nominal Size 0.405 in

Electrical Specifications

0.05 dB Insertion Loss, typical **Cable Impedance** 50 ohm **Connector Impedance** 50 ohm dc Test Voltage 2500 V Inner Contact Resistance, maximum 1 m0hm Insulation Resistance, minimum 5000 MOhm **Operating Frequency Band** 0 - 6000 MHz **Outer Contact Resistance, maximum** 0.25 m0hm Peak Power, maximum 10 kW RF Operating Voltage, maximum (vrms) 707 V

VSWR/Return Loss



400BPNR-C-G

Frequency Band VSWR Return Loss (dB)

0–3000 MHz 1.064 30.18 **3000–6000 MHz** 1.171 22.08

Mechanical Specifications

Connector Retention Tensile Force 330 N | 74.187 lbf

Connector Retention Torque0.56 N-m4.956 in lbCoupling Nut Proof Torque1.7 N-m15.046 in lb

Coupling Nut Proof Torque MethodIEC 61169-16:9.3.6Coupling Nut Retention Force450 N | 101.164 lbfCoupling Nut Retention Force MethodIEC 61169-16:9.3.11

Interface Durability 500 cycles

Interface Durability MethodIEC 61169-16:9.5Mechanical Shock Test MethodIEC 60068-2-27

Environmental Specifications

Operating Temperature $-40 \,^{\circ}\text{C}$ to $+85 \,^{\circ}\text{C}$ (-40 $^{\circ}\text{F}$ to $+185 \,^{\circ}\text{F}$)

Storage Temperature $-65 \,^{\circ}\text{C}$ to $+125 \,^{\circ}\text{C}$ (-85 $^{\circ}\text{F}$ to $+257 \,^{\circ}\text{F}$)

Attenuation, Ambient Temperature $20 \, ^{\circ}\text{C} \mid 68 \, ^{\circ}\text{F}$ Average Power, Ambient Temperature $40 \, ^{\circ}\text{C} \mid 104 \, ^{\circ}\text{F}$ Average Power, Inner Conductor Temperature $100 \, ^{\circ}\text{C} \mid 212 \, ^{\circ}\text{F}$

Climatic Sequence Test MethodIEC 60068-1Corrosion Test MethodIEC 60068-2-11Damp Heat Steady State Test MethodIEC 60068-2-3

Immersion Depth1 mImmersion Test MatingMated

Immersion Test Method IEC 60529:2001, IP68

Thermal Shock Test Method IEC 60068-2-14

Vibration Test Method IEC 60068-2-6

Packaging and Weights

Weight, net 135 g | 0.298 lb

Regulatory Compliance/Certifications

400BPNR-C-G

Agency

Classification

ISO 9001:2015

Designed, manufactured and/or distributed under this quality management system



* Footnotes

Insertion Loss, typical 0.05v⁻freq (GHz) (not applicable for elliptical waveguide)

Immersion Depth Immersion at specified depth for 24 hours





Type N Male Right Angle for CNT-400 braided cable

Product Classification

Product Type Braided cable connector

Product Brand CNT®

General Specifications

Body StyleRight angleInner Contact Attachment MethodCaptivatedInner Contact PlatingSilver

Interface N Male
Outer Contact Attachment Method Clamp
Outer Contact Plating Silver

Dimensions

 Height
 35.69 mm | 1.405 in

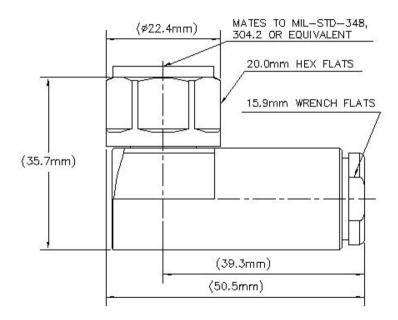
 Width
 22.33 mm | 0.879 in

 Length
 49.28 mm | 1.94 in

Nominal Size 0.405 in

Outline Drawing





Electrical Specifications

Insertion Loss, typical 0.05 dB

Average Power at Frequency 580.0 W @ 900 MHz

Cable Impedance50 ohmConnector Impedance50 ohmdc Test Voltage2500 VInner Contact Resistance, maximum1 mOhm

Insulation Resistance, minimum5000 MOhmOperating Frequency Band0 - 6000 MHzOuter Contact Resistance, maximum0.25 mOhm

Peak Power, maximum10 kWRF Operating Voltage, maximum (vrms)707 V

VSWR/Return Loss

Frequency Band	VSWR	Return Loss (dB)
0-3000 MHz	1.064	30.18

3000–6000 MHz 1.171 22.08

Mechanical Specifications

Connector Retention Tensile Force 330 N | 74.187 lbf

Page 15 of 30



Connector Retention Torque 0.56 N-m | 4.956 in lb | 0.75 N-m | 6.638 in lb

Coupling Nut Proof Torque1.7 N-m | 15.046 in lbCoupling Nut Proof Torque MethodIEC 61169-16:9.3.6Coupling Nut Retention Force450 N | 101.164 lbf

Coupling Nut Retention Force MethodIEC 61169-16:9.3.11

Interface Durability 500 cycles

Interface Durability MethodIEC 61169-16:9.5Mechanical Shock Test MethodIEC 60068-2-27

Environmental Specifications

Operating Temperature $-40 \,^{\circ}\text{C}$ to $+85 \,^{\circ}\text{C}$ ($-40 \,^{\circ}\text{F}$ to $+185 \,^{\circ}\text{F}$)

Storage Temperature $-65 \,^{\circ}\text{C}$ to $+125 \,^{\circ}\text{C}$ ($-85 \,^{\circ}\text{F}$ to $+257 \,^{\circ}\text{F}$)

Attenuation, Ambient Temperature $20 \, ^{\circ}\text{C} \, \mid \, 68 \, ^{\circ}\text{F}$ Average Power, Ambient Temperature $40 \, ^{\circ}\text{C} \, \mid \, 104 \, ^{\circ}\text{F}$ Average Power, Inner Conductor Temperature $100 \, ^{\circ}\text{C} \, \mid \, 212 \, ^{\circ}\text{F}$

Climatic Sequence Test Method IEC 60068-1

Corrosion Test Method IEC 60068-2-11

Damp Heat Steady State Test Method IEC 60068-2-3

Immersion Depth1 mImmersion Test MatingMated

Immersion Test Method IEC 60529:2001, IP68

Thermal Shock Test Method IEC 60068-2-14

Vibration Test Method IEC 60068-2-6

Packaging and Weights

Weight, net 135 g | 0.298 lb

Regulatory Compliance/Certifications

Agency	Classification
CHINA-ROHS	Below maximum concentration value
ISO 9001:2015	Designed, manufactured and/or distributed under this quality management system
REACH-SVHC	Compliant as per SVHC revision on www.commscope.com/ProductCompliance
ROHS	Compliant





* Footnotes

Insertion Loss, typical 0.05v⁻freq (GHz) (not applicable for elliptical waveguide)

Immersion Depth Immersion at specified depth for 24 hours





QMA Male Right Angle for CNT-400 braided cable

Product Classification

Product Type Braided cable connector

Product Brand CNT®

General Specifications

Body Style Right angle

Inner Contact Attachment MethodSolderInner Contact PlatingGold

Interface QMA Male

 Outer Contact Attachment Method
 Crimp

 Outer Contact Plating
 Trimetal

Pressurizable No

Dimensions

 Height
 33.5 mm | 1.319 in

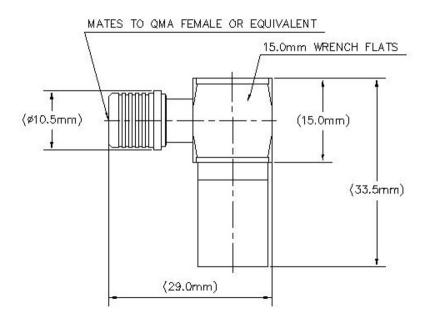
 Width
 15 mm | 0.591 in

 Length
 29.03 mm | 1.143 in

Nominal Size 0.405 in

Outline Drawing





Electrical Specifications

Insertion Loss, typical 0.05 dB

Average Power at Frequency 580.0 W @ 900 MHz

Cable Impedance50 ohmConnector Impedance50 ohmdc Test Voltage1000 VInner Contact Resistance, maximum3 mOhm

Insulation Resistance, minimum 5000 MOhm

Operating Frequency Band 0 - 6000 MHz

Outer Contact Resistance, maximum 2.5 mOhm

Peak Power, maximum 5 kW

RF Operating Voltage, maximum (vrms) 500 V

VSWR/Return Loss

Frequency Band VSWR Return Loss (dB)

0–3000 MHz 1.065 30.05 **3000–6000 MHz** 1.082 28.1

Mechanical Specifications

Connector Retention Tensile Force 330 N | 74.187 lbf

Page 19 of 30



Connector Retention Torque 0.56 N-m | 4.956 in lb | 0.75 N-m | 6.638 in lb

Insertion Force 22 N | 4.946 lbf

Insertion Force Method IEC 61169-15:9.3.5

Interface Durability 100 cycles

Mechanical Shock Test Method IEC 60068-2-27

Environmental Specifications

Operating Temperature $-40 \,^{\circ}\text{C} \text{ to } +85 \,^{\circ}\text{C} \, (-40 \,^{\circ}\text{F to } +185 \,^{\circ}\text{F})$

Storage Temperature $-65 \,^{\circ}\text{C}$ to $+125 \,^{\circ}\text{C}$ (-85 $^{\circ}\text{F}$ to $+257 \,^{\circ}\text{F}$)

Attenuation, Ambient Temperature20 °C | 68 °FAverage Power, Ambient Temperature40 °C | 104 °FAverage Power, Inner Conductor Temperature100 °C | 212 °F

Climatic Sequence Test Method IEC 60068-1

Corrosion Test Method IEC 60068-2-11

Damp Heat Steady State Test Method IEC 60068-2-3

Thermal Shock Test Method IEC 60068-2-14

Vibration Test Method IEC 60068-2-6

Water Jetting Test Mating Mated

Water Jetting Test Method IEC 60529:2001, IP65

Packaging and Weights

Weight, net 39.14 g | 0.086 lb

Regulatory Compliance/Certifications

Agency Classification

CHINA-ROHS Below maximum concentration value

ISO 9001:2015 Designed, manufactured and/or distributed under this quality management system

REACH-SVHC Compliant as per SVHC revision on www.commscope.com/ProductCompliance

ROHS Compliant



* Footnotes

Insertion Loss, typical 0.05v⁻freg (GHz) (not applicable for elliptical waveguide)

Page 20 of 30





CNT-400, CNT® 50 Ohm Braided Coaxial Cable, variable, black PE jacket



Product Classification

Product Type Braided coaxial cable

Product Brand CNT®
Product Series CNT-400

General Specifications

Braid Coverage 90 %

Cable Type CNT-400

Jacket Color Black

Dimensions

 Diameter Over Dielectric
 7.24 mm | 0.285 in

 Diameter Over Jacket
 10.29 mm | 0.405 in

 Diameter Over Tape
 7.391 mm | 0.291 in

 Inner Conductor OD
 2.74 mm | 0.108 in

 Outer Conductor OD
 8.08 mm | 0.318 in

Nominal Size 0.400 in

Electrical Specifications

Cable Impedance 50 ohm

Capacitance 78 pF/m | 23.774 pF/ft

dc Resistance, Inner Conductor4.69 ohms/km | 1.43 ohms/kftdc Resistance, Outer Conductor5.61 ohms/km | 1.71 ohms/kft

dc Test Voltage 2500 V

Jacket Spark Test Voltage (rms) 4000 V

CNT-400

Maximum Frequency 16.2 GHz

Operating Frequency Band 30 - 6000 MHz

Peak Power16 kWShielding Effectiveness90 dBVelocity85 %

Attenuation

Frequency (MHz)	Attenuation (dB/100 m)	Attenuation (dB/100 ft)
30.0	2.49	0.76
50.0	3.18	0.97
150.0	4.92	1.5
220.0	6.23	1.9
450.0	8.86	2.7
900.0	12.8	3.9
1500.0	16.7	5.1
1800.0	18.4	5.6
2000.0	19.4	5.9
2400.0	21.65	6.6
2500.0	22	6.7
3000.0	24.6	7.5
4000.0	28.87	8.8
4500.0	30.84	9.4
5000.0	32.81	10
5200.0	33.46	10.2
5500.0	34.78	10.6
5800.0	35.76	10.9
6000.0	36.42	11.1

Material Specifications

Braid Material Tinned copper
Dielectric Material Foam PE

Jacket Material Non-halogenated PE

Inner Conductor Material Copper-clad aluminum wire

Shield Tape Material Aluminum

CNT-400

Flat Plate Crush Strength

Mechanical Specifications

Minimum Bend Radius, single Bend25.4 mm | 1 inTensile Strength73 kg | 160.937 lbBending Moment0.7 N-m | 6.196 in lb

Environmental Specifications

Installation temperature-40 °C to +85 °C (-40 °F to +185 °F)Operating Temperature-40 °C to +85 °C (-40 °F to +185 °F)Storage Temperature-70 °C to +85 °C (-94 °F to +185 °F)

Packaging and Weights

Cable weight 0.1 kg/m | 0.067 lb/ft

Regulatory Compliance/Certifications

Agency	Classification
Agency	Classification

CHINA-ROHS Below maximum concentration value

ISO 9001:2015 Designed, manufactured and/or distributed under this quality management system

REACH-SVHC Compliant as per SVHC revision on www.commscope.com/ProductCompliance

0.7 kg/mm | 39.198 lb/in

ROHS Compliant



CNT-400-SFR



CNT-400-SFR, C CNT® 50 Ohm Braided Coaxial Cable, black non-halogenated, fire retardant polyolefin jacket, B2ca S1a d0 a1 Compliant

Product Classification

Product Type Braided coaxial cable

Product Brand CNT®

Product Series CNT-400

General Specifications

Braid Coverage90 %Cable TypeCNT-400Jacket ColorBlack

Dimensions

 Diameter Over Dielectric
 7.24 mm | 0.285 in

 Diameter Over Jacket
 10.29 mm | 0.405 in

 Diameter Over Tape
 7.391 mm | 0.291 in

 Inner Conductor OD
 2.74 mm | 0.108 in

 Outer Conductor OD
 8.08 mm | 0.318 in

Nominal Size 0.400 in

Electrical Specifications

Cable Impedance 50 ohm

Capacitance 78 pF/m | 23.774 pF/ft

dc Resistance, Inner Conductor4.49 ohms/km | 1.369 ohms/kftdc Resistance, Outer Conductor5.61 ohms/km | 1.71 ohms/kft

dc Test Voltage 2500 V

Jacket Spark Test Voltage (rms) 4000 V

CNT-400-SFR

Maximum Frequency 16.2 GHz

Operating Frequency Band 30 – 6000 MHz

Peak Power16 kWShielding Effectiveness90 dBVelocity85 %

Attenuation

Frequency (MHz)	Attenuation (dB/100 m)	Attenuation (dB/100 ft)
30.0	2.49	0.76
50.0	3.18	0.97
150.0	4.92	1.5
220.0	6.23	1.9
450.0	8.86	2.7
900.0	12.8	3.9
1500.0	16.7	5.1
1800.0	18.4	5.6
2000.0	19.4	5.9
2400.0	21.65	6.6
2500.0	22	6.7
3000.0	24.6	7.5
4000.0	28.87	8.8
4500.0	30.84	9.4
5000.0	32.81	10
5200.0	33.46	10.2
5500.0	34.78	10.6
5800.0	35.76	10.9
6000.0	36.42	11.1

Material Specifications

Braid Material Tinned copper

Dielectric Material Foam PE

Jacket Material Non-halogenated, fire retardant polyolefin

Inner Conductor Material Copper-clad aluminum wire

Shield Tape Material Aluminum



CNT-400-SFR

Mechanical Specifications

Minimum Bend Radius, single Bend 25.4 mm | 1 in

Tensile Strength 73 kg | 160.937 lb

Bending Moment 0.7 N-m | 6.196 in lb

Flat Plate Crush Strength 0.7 kg/mm | 39.198 lb/in

Environmental Specifications

Installation temperature $-40 \,^{\circ}\text{C} \text{ to } +60 \,^{\circ}\text{C} \, (-40 \,^{\circ}\text{F to } +140 \,^{\circ}\text{F})$ Operating Temperature $-40 \,^{\circ}\text{C} \, \text{to } +60 \,^{\circ}\text{C} \, (-40 \,^{\circ}\text{F to } +140 \,^{\circ}\text{F})$

Storage Temperature $-40 \,^{\circ}\text{C}$ to $+60 \,^{\circ}\text{C}$ ($-40 \,^{\circ}\text{F}$ to $+140 \,^{\circ}\text{F}$)

EN50575 CPR Cable EuroClass Fire PerformanceB2caEN50575 CPR Cable EuroClass Smoke Rating\$1aEN50575 CPR Cable EuroClass Droplets Ratingd0EN50575 CPR Cable EuroClass Acidity Ratinga1

Smoke Index Test Method IEC 61034

Toxicity Index Test Method IEC 60754-2

Packaging and Weights

Cable weight 0.1 kg/m | 0.067 lb/ft

Regulatory Compliance/Certifications

Agency Classification

CENELEC EN 50575 compliant, Declaration of Performance (DoP) available

ISO 9001:2015 Designed, manufactured and/or distributed under this quality management system





CNT-400-W

CNT-400-W, CNT® 50 Ohm Braided Coaxial Cable, variable, white PE jacket



Product Classification

Product Type Braided coaxial cable

Product Brand CNT®
Product Series CNT-400

General Specifications

Braid Coverage 90 %

Cable Type CNT-400

Jacket Color White

Dimensions

Diameter Over Dielectric7.24 mm | 0.285 inDiameter Over Jacket10.29 mm | 0.405 inDiameter Over Tape7.391 mm | 0.291 inInner Conductor OD2.74 mm | 0.108 inOuter Conductor OD8.08 mm | 0.318 in

Nominal Size 0.400 in

Electrical Specifications

Cable Impedance 50 ohm

Capacitance 78 pF/m | 23.774 pF/ft

dc Resistance, Inner Conductor4.69 ohms/km | 1.43 ohms/kftdc Resistance, Outer Conductor5.61 ohms/km | 1.71 ohms/kft

dc Test Voltage 2500 V

Jacket Spark Test Voltage (rms) 4000 V

CNT-400-W

Maximum Frequency 16.2 GHz

Operating Frequency Band 30 - 6000 MHz

Peak Power16 kWShielding Effectiveness90 dBVelocity85 %

Attenuation

Frequency (MHz)	Attenuation (dB/100 m)	Attenuation (dB/100 ft)
30.0	2.49	0.76
50.0	3.18	0.97
150.0	4.92	1.5
220.0	6.23	1.9
450.0	8.86	2.7
900.0	12.8	3.9
1500.0	16.7	5.1
1800.0	18.4	5.6
2000.0	19.4	5.9
2400.0	21.65	6.6
2500.0	22	6.7
3000.0	24.6	7.5
4000.0	28.87	8.8
4500.0	30.84	9.4
5000.0	32.81	10
5200.0	33.46	10.2
5500.0	34.78	10.6
5800.0	35.76	10.9
6000.0	36.42	11.1

Material Specifications

Braid Material Tinned copper
Dielectric Material Foam PE

Jacket Material Non-halogenated PE

Inner Conductor Material Copper-clad aluminum wire

Shield Tape Material Aluminum

CNT-400-W

Mechanical Specifications

Minimum Bend Radius, single Bend 25.4 mm | 1 in

Tensile Strength 73 kg | 160.937 lb

Bending Moment 0.7 N-m | 6.196 in lb

Flat Plate Crush Strength 0.7 kg/mm | 39.198 lb/in

Environmental Specifications

Installation temperature -40 °C to +85 °C (-40 °F to +185 °F)

Operating Temperature $-40 \,^{\circ}\text{C} \text{ to } +85 \,^{\circ}\text{C} \, (-40 \,^{\circ}\text{F to } +185 \,^{\circ}\text{F})$

Storage Temperature $-70 \,^{\circ}\text{C} \text{ to } +85 \,^{\circ}\text{C} \, (-94 \,^{\circ}\text{F to } +185 \,^{\circ}\text{F})$

Packaging and Weights

Cable weight 0.1 kg/m | 0.067 lb/ft

Regulatory Compliance/Certifications

Agency Classification

ISO 9001:2015 Designed, manufactured and/or distributed under this quality management system

